Concurrency

470410-1 Spring 2016 5/19/2016 Kyoung Shin Park Multimedia Engineering Dankook University

Applicability

- Applicability to Centralized and Distributed system
 - Since there are times when both centralized systems and distributed systems need to interact, it is best if such constructs can work in both directions and both environments.
 - Centralized system (the shared memory model)
 - Distributed system (the loosely-coupled model)

Criteria for Evaluating Concurrent Programming Constructs

- With advanced mechanisms for concurrency control, we should consider the following criteria:
 - Applicability to Centralized and Distributed system
 - Expressive Power
 - Modularity
 - Ease of Use
 - Program Structure
 - Real-Time Systems
 - Process Failure & Timeouts
 - Unanticipated Faults

Expressive Power

- Exclusion constraints
 - Does the construct provide for mutual exclusion?
- Priority constraints
 - Is the construct able to express priority between processes?
- Conditions
 - Does the construct permit that certain conditions must be satisfied before a process can execute? Such conditions would include the following:
 - □ Type of request (e.g. readers versus writers)
 - □ Time of request (e.g. timestamps)
 - Request parameters (e.g. filename)
 - □ Process information (e.g. for load balancing)
 - Priority relations (static)
 - □ Local state of resources (e.g. to prevent overloading)
 - History information (e.g. for aging)

Modularity

- We should consider two differing viewpoints
 - The operating system should regulate access to all shared resources
 - The operating system should regulate interaction between processes (shared memory versus message passing)
- □ This provides two orthogonal modularization criteria
 - Resources should be separated from each other Each may contain synchronization and scheduling information and operations
 - Synchronization and scheduling should be separated from operation and state – We may need to allow for some global control

Ease of Use

- How difficult or complex is it to construct a solution using the given construct?
- □ Can a problem be broken into single parts?
- □ Is it easy to modify a solution? (e.g. add or change a constraint)

Program Structure

- Does the structure of the mechanism fit well with the overall program structures?
- Does the structure help the programmer avoid problems? (e.g. nested monito calls)

Real-Time Systems

- Concurrent programming techniques are not used much in real-time programming languages
 - They would need to include facilities for
 - Time-out
 - Time-of-day
 - Delay for a certain length of time
 - Etc
 - They would need run-time error handling
 - Even for unrecoverable errors

Failures

- Process Failures and Timeouts
 - We want to keep the failure of one process from affecting other processes
 - We need to be able to detect a failure and know
 - □ If it was caused by a timeout
 - If it was caused by another exception
 - It would be best if we can define exception handling procedures as part of the structure
 - Such procedures need to leave the state consistent
 - Such procedures may cost some efficiency
 - Such procedures should try to avoid mutual exclusion, if only synchronization is needed – If mutual exclusion is needed, it can be done more efficiently in hardware or firmware

Semaphores

- Semaphore
 - A semaphore is "an integer variable that apart from initialization, is accessed only through two standard atomic operations: wait and signal" (SilGal98)
 - "These operations were originally termed P (for wait; from the Dutch proberen, to test) and V (for signal; from verhogen, to increment)" (SilGal98)
 - Dijkstra introduced these terms and used these operations in the operating system
- For semaphore s

■ Where wait(s) is the same as P(s) and signal(s) is the same as V(s)

Faults

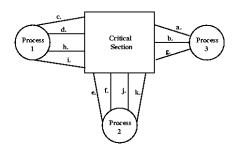
- Unanticipated Faults
 - Assuming no exception handler provided
 - We can provide a recovery block of code
 - That allows backtracking to a state before the error
 - That is able to detect an error
 - □ That could permit a retry with a different algorithm
 - This concept is fairly untried
 - It may not be feasible for complex situations
 - □ It may be too expensive

Semaphores

- Semaphore actions
 - Must be atomic actions
 - Must be indivisible
 - Must be uninterruptible
- Further, both the test of the semaphore and the change of the value of the semaphore must happen together
- □ Note that s can be any integer
- □ There are two types of semaphores:
 - Two-valued (could be represented as boolean or int)
 - Integer (could be multi-valued)

Semaphore Example (SS)

- □ Semaphore use in a sequential system
 - Consider a sequential system with 3 running processes, Process 1, 2, 3
 - Each of the processes has access to a shared semaphore, s
 - Each process has a critical section controlled by s



Semaphore Example (SS)

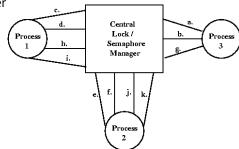
- g. Process3 finishes its critical section,
 - So s is incremented by 1, making s = 1, releasing access to the critical section
- h. Process1 checks the value of s
 - Since s = 1, s! <= 0, So s is decremented by 1, making s = 0, and Process1 is granted access to its critical section
- i. Process1 finishes its critical section
 - So s is incremented by 1, making s = 1, releasing access to the critical section
- Process2 checks the value of s
 - Since s = 1, s! <= 0, So s is decremented by 1, making s = 0, and Process2 is granted access to its critical section</p>
- k. Process2 finishes its critical section
 - So s is incremented by 1, making s = 1, releasing access to the critical section

Semaphore Example (SS)

- \square Initially s = 1
 - With no processes in their critical section
- Steps
 - a. Process3 requests its critical sections
 - Since s = 1, s ! <= 0, So s is decremented by 1, making s = 0
 - b. Process3 is granted access to its critical section
 - c. Process1 requests its critical section,
 - But s <= 0, as s = 0
 - d. Process1 starts a busy wait,
 - Continually retesting s until s > 0
 - e. Process2 requests its critical section
 - But s <= 0, as s = 0
 - f. Process2 starts a busy wait,
 - Continually retesting s until s > 0

Semaphore Example (DS)

- Semaphore use in a distributed system
 - Consider a distributed system with 3 running processes, Process 1, 2, 3
 - Each of the processes has access to a shared semaphore, s
 - Each process has a critical section controlled by s
 - Assume the semaphore/lock is controlled by a centralized lock manager



Semaphore Example (DS)

```
    □ Initially s = 1
    ■ With no processes in their critical section
    □ Steps
    a. Process3 requests its critical sections
    □ Since s = 1, s! <= 0, So s is decremented by 1, making s = 0</li>
    b. Process3 is granted access to its critical section
    c. Process1 requests its critical section,
    □ But s <= 0, as s = 0</li>
    d. Process1 is placed on a queue,
    □ Until s > 0
    e. Process2 requests its critical section
    □ But s <= 0, as s = 0</li>
    f. Process2 is queued,
    □ Until s > 0
```

Semaphore for Producer/Consumer Problem

```
sem nfull = 0;
                                   consumer() {
sem nempty = N;
                                    begin
sem mutexP, mutexC = 1;
                                       P(mutexC); //one consumer
info buffer[N]; int in, out = 0;
                                       P(nfull); //wait for full
producer() {
                                       U= buffer[out];
 begin
                                       out = (out++) % N;
   create one unit of type info, U;
                                       V(nempty); //signal empty
   P(mutexP); //one producer
                                       V(mutexC);
   P(nempty); //wait for empty
                                       consume one unit of type info, U;
   buffer[in] = U;
                                    end:
   in = (in++) \% N;
   V(nfull); //signal full
   V(mutexP);
end;
```

Semaphore Example (DS)

- Process3 finishes its critical section,
 - So s is incremented by 1, making s = 1, releasing access to the critical section
- h. The central manager checks the semaphore value s
 - Since s = 1, s! <= 0, So s is decremented by 1, making s = 0, and Process1 is granted access to its critical section by the central manger</p>
- Process1 finishes its critical section
 - So s is incremented by 1, making s = 1, releasing access to the critical section
- j. The central manager checks the semaphore value s
 - Since s = 1, s! <= 0, So s is decremented by 1, making s = 0, and Process2 is granted access to its critical section by the central manager
- k. Process2 finishes its critical section
 - So s is incremented by 1, making s = 1, releasing access to the critical section

Semaphore for Reader/Writer Problem

```
int nreaders = 0:
                                          writer () {
sem mutex, wmutex, srmutex = 1;
                                             P(srmutex);
reader() {
                                             P(wmutex);
   P(mutex):
   nreaders++; //#reader++
                                             ... write ...;
   if (nreaders == 0)
     P(wmutex): //wait until no writer
                                             V(wmutex);
   V(mutex);
                                             V(srmutex);
   ... read ... ;
   P(mutex);
                                    mutex protects modifications to nreaders
   nreaders --; //#reader--
                                    wmutex protects makes sure that only
                                    readers or just one writer is active
   if (nreaders == 0)
                                    V(wmutex) should unblock a waiting
      V(wmutex); //signal
                                    reader before V(srmutex) can release a
   V(mutex);
                                    waiting writer
```

Disadvantage of Semaphores

- □ Simple algorithms require more than one semaphore
 - This increases the complexity of semaphore solutions to such algorithms
- □ Semaphore are too low level.
 - It is easy to make programming mistakes
- □ The programmer must keep track of all calls to wait and to signal the semaphore.
 - If this is not done in the correct order, programmer error can cause deadlock.
- □ Semaphores are used for both condition synchronization and mutual exclusion.
 - These are distinct and different events, and it is difficult to know which meaning any given semaphore may have.
- What happens if system crashes when one process is in the critical sections?

Monitor Definitions

- □ A monitor is an abstract mechanism which
 - Encapsulates abstract resources, and
 - Provides functions to manipulate those resources
- □ Can be though of as an object(or ADT) containing
 - A data structure, and operations (methods) for manipulating that data structure, where only one process can execute an operation at a time.
 - It other words, it is an object with synchronization.
- Only allows the resources to be accessed through the monitor operations:
 - Only the procedure names of the monitor operations are visible outside the monitor.
 - Monitor procedures may only access monitor variables within the monitor itself.
 - All shared variables declared within the monitor are initialized before execution begins.
- Provides mutual exclusion:
 - Only one process may be executing within a monitor at any given time.
 - Concurrent processes can use the monitor resources.

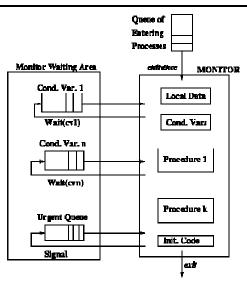
Monitors

- A monitor is a high-level synchronization primitive
 - Developed by Hoare and Brinch Hansen
 - A programming language construct
 - A compiler-supported data structure with
 - Procedures
 - Variables
 - Data structures
 - Similar to today's classes and objects, e.g. Concurrent Pascal, Java
- Outside processes may
 - Call monitor procedure
 - Not access monitor data structures
- Only one process is active in monitor at once
 - Ensuring mutual exclusion
 - Blocking other processes are blocked
- □ It may be implemented using binary semaphores

Advantages of Monitors

- A process calling a monitor procedure (or method) can ignore the actual implementation (as in any abstract data type).
- Once a monitor is correctly programmed, it remains correct, despite the number of processes executing (as in object-oriented programming).
- The implementation of a monitor can be changed without affecting the application or the user's view of the monitor resources (as in object-oriented programming).
- Monitors provide mutual exclusion on a higher level than semaphores or conditional critical regions.

Representation of a Monitor



Condition Variables

- □ Commands related to condition variables include:
 - Wait(c):
 - The process currently active in the monitor suspends execution and gives up mutual exclusion to the monitor until the condition variable c is signaled. It is placed on the end of the queue of delayed processes waiting for c to be signaled.
 - Signal(c):
 - The process at the front of the queue is awakened and resumes execution within the monitor. If the queue connected to the condition variable c is empty, nothing happens; this is equivalent to a skip operation.
- A drawback of condition variables is that compilers for monitor-supporting languages usually rely on shared memory.

Condition Variables

- □ Condition variables allow a process executing within the monitor to be put to sleep to wait for some condition to be set (signaled).
 - They are used to delay a process that cannot safely proceed until there is a change in the state of the monitor.
 - This avoids deadlock within the monitor.
- □ Condition variables can also awaken a sleeping process to let it be actively executing again within the monitor.
 - Condition variables wake up delayed or suspended processes within the monitor.
- □ A condition variable is just a data structure (or class) consisting of
 - A boolean value
 - A queue of delayed processes
- A condition variable is a shared data variable within the monitor.

Monitors vs. Semaphores

- Wait versus P(s) and Signal versus V(s)
 - The signal command has no effect if there is no suspended process. V(s) always increments s.
 - The wait command always delays until there is a signal command. P(s) only delays if s is not positive.
 - The process that executes the signal command is currently executing within the monitor. V(s) and P(s) may be used outside the critical section.

Disadvantages of Monitors

- Monitors can exhibit an absence of concurrency, when a monitor encapsulates a resource since only one process can be active at a time within the monitor.
- When using nested monitor calls, there is a possibility of deadlock.

Implementation Issues for Monitors

- Suppose process Q is waiting on the condition variable c in a monitor.
 - Further suppose that process P is active in the monitor and executes c. signal, waking up Q.
 - Now which process continues to be active in the monitor?
- □ This turns out to be an implementation issue
 - (i.e., how the monitors are implemented).
- When P signals Q, there are three choice of actions:
 - P may continue to execute in the monitor. However, if it does so, P may alter the condition that awakened Q.
 - P may wait (suspend) while Q executes in the monitor until Q is done or some other condition becomes true. This is the method preferred by Hoare.
 - III. P executes the signal command and immediately leaves the monitors. In other words, the signal command is the last line of the procedure P executes. This is the method preferred by Brinch Hansen.

Monitor for Producer/Consumer Problem

```
procedure remove() {
monitor ProducerConsumer {
                                        while (itemCount == 0) {
int itemCount:
                                         wait(empty);
 condition full;
 condition empty;
                                        item = removeItemFromBuffer();
 procedure add(item) {
                                       itemCount = itemCount - 1;
  while (itemCount == BUFFER_SIZE) {
                                        if (itemCount == BUFFER SIZE - 1) {
    wait(full);
                                         notify(full);
  putItemIntoBuffer(item);
                                        return item;
  itemCount = itemCount + 1;
  if (itemCount == 1) {
    notify(empty);
```

Monitor for Producer/Consumer Problem

```
procedure producer() {
  while (true) {
    item = produceltem();
    ProducerConsumer.add(item);
  }
}
procedure consumer() {
  while (true) {
    item = ProducerConsumer.remove();
    consumeltem(item);
  }
}
```

References

http://www.cs.colostate.edu/~cs551/CourseNotes/ConcurrentConstructs/ConcurrentTOC.html